ELECTRIC RANGE



100% electric. Zero emissions.



100% ELECTRIC

Launched in 2019, JCB's pioneering range of machines are 100% electric, with zero emissions and zero compromise on performance.







100% OPPORTUNITY



Join the leaders in electric innovation as we work towards a more sustainable future. With the largest range of electric machines on the market, you can rely on JCB's expertise.

MINI EXCAVATOR 9C-E

The I9C-IE is a quiet and powerful mini excavator capable of a full days work. With the same power as the diesel model, rest assured the I9C-IE will get the job done.



JCB

ELECTRIC

1,902kg **2.8** m OPERATING WEIGHT MAX DUMP HEIGHT MAX DIG DEPTH

2.81m





FOR RE

The I9C-IE has maintenance free batteries, requires minimal daily checks and less servicing, saving rental companies, hirers and owner operators time and money.

SITE DUMPER ITE & 3TE

The ITE & 3TE works in perfect harmony with the I9C-IE excavator, operating indoors and in noise sensitive environments without costly fume extraction systems.



1,625 - 2290kg OPERATING WEIGHT

I,000 - 3000kg PAYLOAD

2.71 - 4.56m TURNING RADIUS



ULTIMATE VERSATILITY



Built to withstand the toughest job sites, the High-Tip skip allows the ITE to unload material into large containers, whilst its compact design enables working in confined areas.


TELEHANDLER 525-60E

The 525-60E electric Loadall is the perfect workhorse for those tight inner-city sites. With opportunity charging, this compact telehandler will work all day.



2,500kg 720kg <u>6</u>m MAX LIFT CAPACITY LIFT HEIGHT LIFT CAPACITY AT REACH

H C E





WORKIN

Adaptive Load Control prevents tipping during heavy loading, whilst low noise levels enable safe and efficient working amongst livestock and pedestrians.

WHEELED LOADER 403E


The 403E delivers less noise, less vibration and less pollution. Combined with its compact size, the 403E is perfect for working indoors or in other enclosed spaces.




2729kg OPERATING WEIGHT

640kg PAYLOAD

0.5m³ SHOVEL SIZE







Because the 403E is electric, you will notice a lot less noise when you work. Operators can communicate with people around them and it can be used in noise sensitive areas.

POWERPACK 1.25QE, 1.50QE, 3.50QE, 3.75QE, 3.100QE

JCB's electric Powerpacks provide maximum power in the smallest package, proving the ideal power solution where space is at a premium.



SINGLE PHASE OUTPUT POWER CAPACITY OUTPUT CAPACITY

230<u>x2400</u>

23/<mark>04kWh</mark>

<u>BECINIX</u>







ZERO NOISE

Alongside zero emissions, electric powerpacks provide silent power around the clock, able to work indoors and underground without causing any disruption.

DUMPSTER HTD-5E

The HTD-5E Dumpster is the ideal solution for safe and productive working both indoors and outside, designed to save you time, energy and money.





1,225kg-**OPERATING WEIGHT**

1.45m TIP HEIGHT

500kg CARRYING CAPACITY



DUAL OPERATION



Offering walk-behind and ride-along capability, the HTD-5E makes moving material easy for the operator across multiple applications.

TELETRUK 30-19E & 35-22E

With unique forward reach providing up to 20% increased productivity, JCB's Electric Teletruk range is designed to make the most of your time and space.



3,000 / 3,500kg4m1,900 / 2,200kgMAX LIFT CAPACITYLIFT HEIGHTLIFT CAPACITY 2M REACH





WORK ANYWHERE

Zero emissions and low noise make the Electric Teletruks ideal for 24/7 use in urban environments and noise sensitive areas.


ACCESS PLATFORMS

Certified to EN280 for CE performance, JCB's electric scissor range meets the needs of rental companies worldwide, ensuring the highest quality standards.




6.54 - 13.8m .54 WORKING HEIGHT PLATFORM HEIGHT

230 - 450kg LOAD CAPACITY





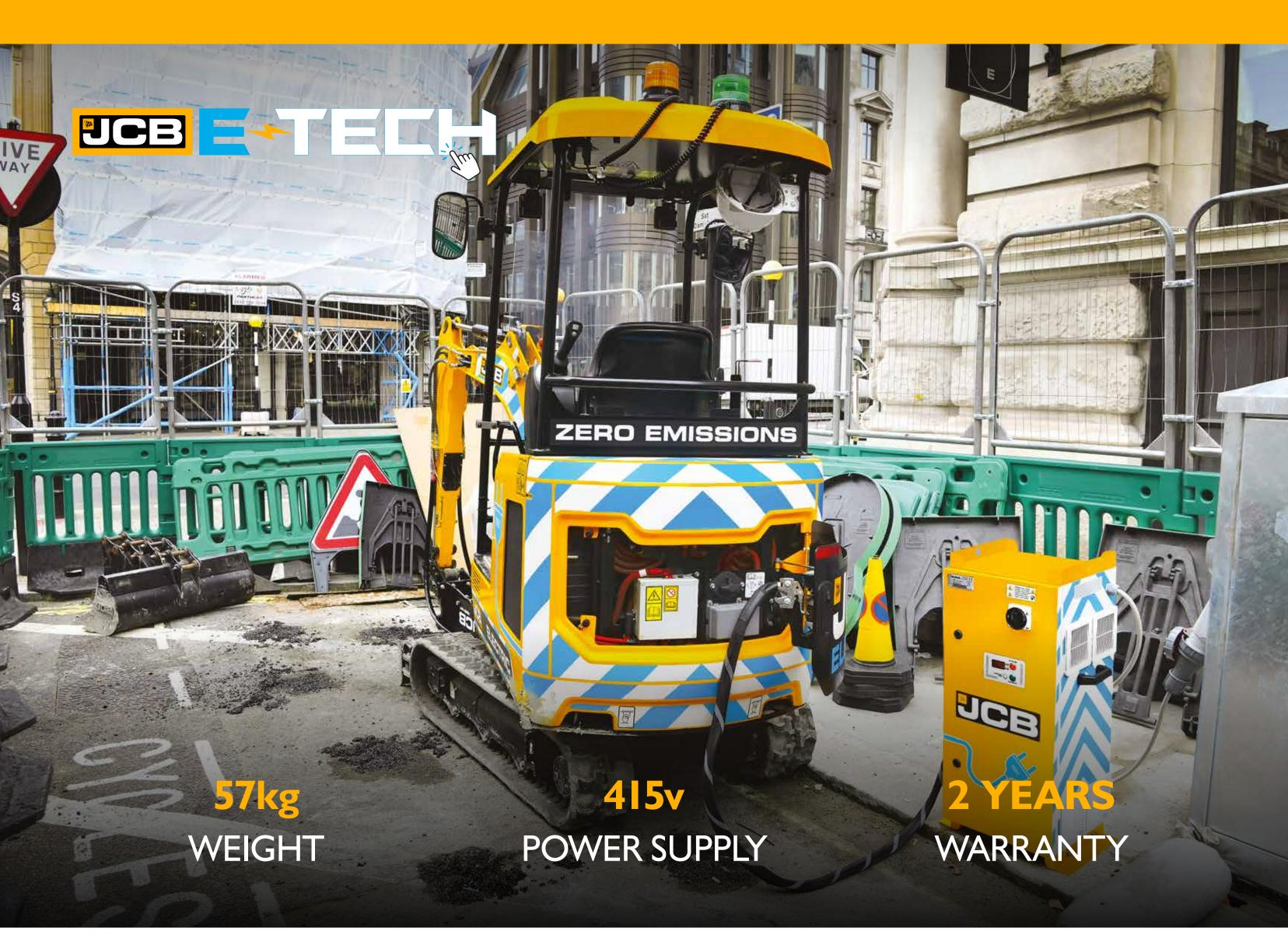



Fully proportional raise and drive controls allow

for precise machine movements.

UNIVERSAL FAST CHARGER

The universal fast charger is a portable, free-standing charging solution with built in lifting eye, for easy manoeuvrability between sites.








100% CONVENIENT

Eliminates the need for numerous charging solutions and is ideal for customers with demanding workloads.

CHARGING SOLUTIONS

The JCB E-Tech machine range has various charging cable solutions to suit your application.







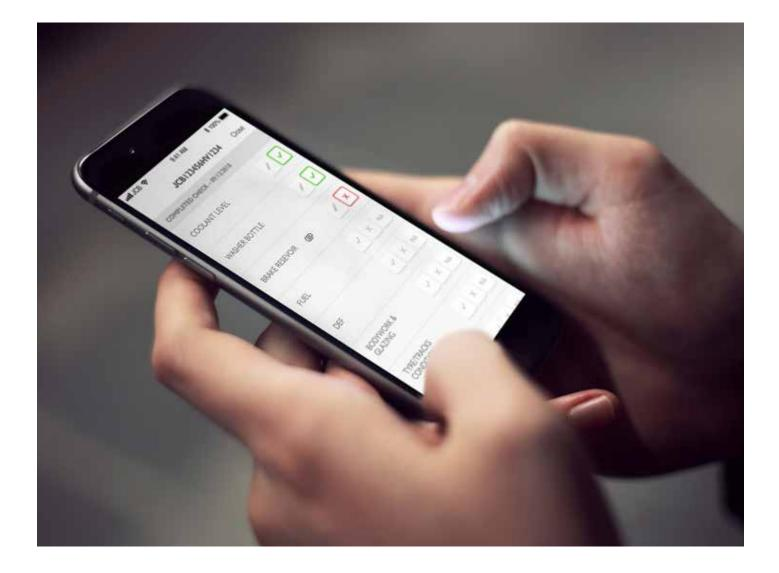
VARIETY OF SOLUTIONS

Single phase and three phased charging solutions, including standard and fast charge options where applicable.


JCB LIVELINK

Protect your investment with JCB LiveLink as standard on all electric machines, providing you with all the information you need, whenever you need it.






TOTAL ACCURACY



Keep your machines running efficiently with service alerts to improve maintenance planning, and manage your rental working time with accurate machine hour monitoring.



100% electric. Zero emissions.

FIND OUT MORE

BUY ONLINE



www.jcb.com

31512 / en-GB / Issue I

©2023 J C Bamford Excavators Ltd.